# General Specifications

**GS 36J31A11-01E** 

Model NTPV100
AAASuite
(Advanced Alarm Administrator)
Alarm Rationalization Assistance
Package Software



#### **■ GENERAL**

In recent years, plants have experienced increased alarm flooding, which leads to the oversight of important alarms, while at the same time significantly adding to the scope of operator tasks. It is becoming increasingly difficult to realize safer, more stable, and efficient plant operation with limited human resources. Therefore, the necessity of alarm management (alarm validation and optimization, etc.) as an effective countermeasure against this problem is widely recognized. However, implementing alarm management is not an easy task, because solving the root cause of nuisance alarms requires huge cost and huge manpower across the relevant departments. The solution is Alarm Rationalization Assistance Package Software, AAASuite (Advanced Alarm Administrator). AAASuite (Triple A Suite) is an innovative alarm management system that can automatically improve an alarm flooding just with simple initial settings. Alarm functions help improve the safety and stability of plant operations and substantially reduce instrumentation engineering manpower needed for alarm improvements.

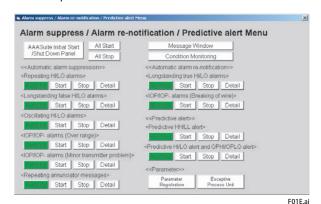


Figure AAASuite Menu Panel

## **■ FUNCTION SPECIFICATION**

#### Automatic Alarm Suppression

As a solution to alarm flooding, AAASuite suppresses the following kinds of repeating nuisance alarms automatically, and helps operators concentrate only on important alarms.

#### 1. Suppressing Repeating HI/LO Alarms

AAASuite suppresses sporadically repeating HL/LO alarms (for example, those that occur three times in five minutes) caused by incorrect setting of the HI/LO alarm threshold.

Suppression judgement: AAASuite monitors an HI alarm tag and detects that an HI alarm repeats a specified number of times in a certain period of time.

Suppression processing: AAASuite performs calculation based on the moving average and standard deviation of PV and temporarily changes PH to an alarm set point that suppresses the repetition of the HI alarm (which indicates a safe level).

Turning off suppression: Based on the moving average and standard deviation of PV, AAASuite resets PH to the original setting to let NR or HI to continue.

Note: LO is suppressed in the same way.

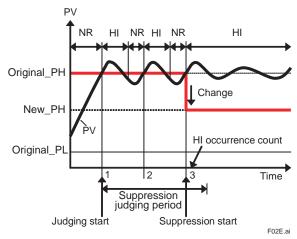


Figure Judging and Suppression of Repeating HI/LO Alarms

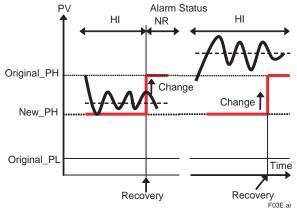


Figure Recovery of Repeating HI/LO Alarms



2. Suppressing Longstanding False HI/LO Alarms AAASuite turns off repeating longstanding false alarms caused by incorrect setting of the HI/LO alarm threshold or hysteresis.

Turning off judgement: AAASuite monitors an HI alarm tag and detects that the moving average (Mean) + 3\* standard deviation (Dev) of PV stays within the PH hysteresis for a certain period of time.

Turning off processing: AAASuite turns off the HI alarm by changing PH to SH (the upper limit on the scale) for just three seconds.

Note: LO is turned off in the same way.

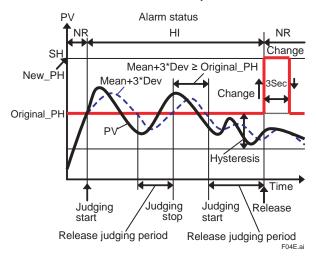


Figure Suppression of Longstanding False HI/LO Alarms

#### 3. Suppressing Oscillating HI-LO Alarms

AAASuite suppresses repeating oscillating alarms caused by incorrect setting of the PID parameters and HL/LO alarm threshold.

Suppression judgement: AAASuite monitors an HI alarm tag and detects that HI and LO alarms repeat alternately a specified number of times in a certain period of time.

Suppression processing: AAASuite turns off only HI and LO alarms (AOF).

Turning off suppression: AAASuite turns HI and LO alarms back on (AON), when NR (PL<PV<PH) continues for a certain period of time.

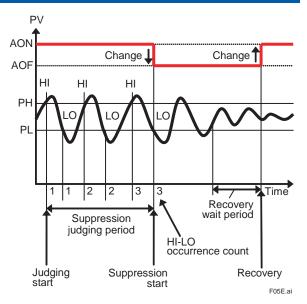


Figure Suppression of Oscillating HI-LO Alarms

**4.** Suppressing IOP (IOP-) Alarms (Over range) AAASuite suppresses repeating IOP (IOP-) alarms caused by overrange.

Over range IOP (IOP-) judgement: A slow alternating sequence of occurrence and recovery of IOP is defined as an over range IOP.

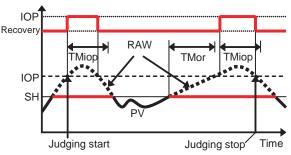
AAASuite monitors a tag that recovers in a certain period of time after IOP occurs.

When IOP occurs after a certain period of time after PV of a monitored tag rises over SH and recovers in a certain period of time, that IOP is judged to be an over range IOP.

Note: IOP- is also judged in the same way.

Suppression processing: AAASuite turns only the IOP alarm off at the time when PV of a suppressed tag rises over SH, and turns the alarm back on (AON) at the time when PV falls below SH.

Note: IOP- is also suppressed in the same way.



TMiop: Continuous IOP judging period
TMor: Over range IOP judging period

RAW: PV raw data

F06E.ai

Figure Judging of IOP/IOP- Alarms (Over range)

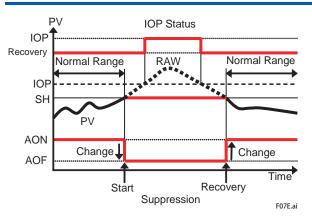


Figure Suppression of IOP/IOP- Alarms (Over range)

## 5. Suppressing IOP (IOP-) Alarms (Minor Transmitter Problem)

AAASuite suppresses repeating IOP (IOP-) alarms caused by field transmitter problems.

Field transmitter problem IOP (IOP-) judgement: A rapid alternating sequence of occurrence and recovery of IOP is defined as a field transmitter problem IOP. AAASuite monitors a tag that recovers in a certain period of time after IOP occurs. When IOP occurs three seconds or less after PV of a monitored tag rises over SH and recovers in a certain period of time, that IOP is judged to be a field transmitter problem IOP

Note: IOP- is also judged in the same way.

Suppression judgement: AAASuite turns off only the IOP alarm with a suppressed tag (AOF). The advanced operation screen for each function allows for turning off suppression.

Note: IOP- is also suppressed in the same way.

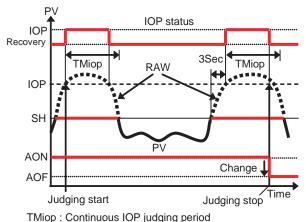


Figure Suppression of IOP/IOP- Alarms (Minor Transmitter Problem)

F08E.ai

**6.** Suppressing Repeating Annunciator Messages AAASuite suppresses repeating annunciator messages caused by an incomplete DCS sequence program.

First-time suppression judgement: AAASuite detects that an annunciator message repeats a specified number of times in a certain period of time.

First-time suppression processing: AAASuite turns off the alarm (AOF) for the relevant annunciator message.

First-time turning off suppression: AAASuite detects that the annunciator message does not occur in a certain period of time, and turns the alarm back on (AON).

Second and subsequent times: AAASuite detects the first occurrence of an annunciator message and turns off the alarm (AOF). The way of turning on the alarm is the same as that for the first time.

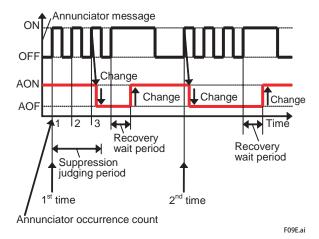


Figure Suppression of Repeating Annunciator
Messages

#### Audit Trail

The AAASuite Condition monitoring panel allows for viewing the tag state of suppressed alarms (suppression start date and time, tag number, suppression alarm, estimated causes, etc.). The event history view of Exapilot (standard function) allows for viewing the suppression history and outputting it to an CSV file.

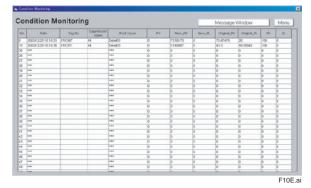


Figure AAASuite Condition Monitoring Panel

#### Automatic Alarm Re-notification

# 1. Re-notifying Longstanding True HI/LO Alarms AAASuite re-notifies longstanding true HI/LO alarms caused by incorrect setting of the HI/LO alarm threshold.

Alarm re-notification judgement: AAASuite monitors an HI alarm tag and detects that the moving average (Mean) + 3\* standard deviation (Dev) of PV stays over PH for a certain period of time.

Alarm re-notification processing: AAASuite issues an alarm message to the AAASuite Message window panel and returns to the alarm renotification judgement panel.

Note: Alarm for LO is also re-notified in the same way.

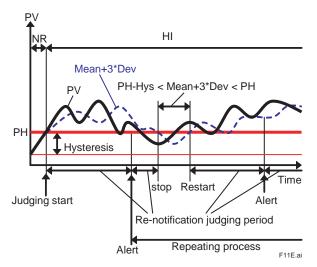


Figure Re-notification of Longstanding True HI/LO Alarms

## **2.** Re-notifying IOP (IOP-) Alarms (Broken Wire) AAASuite re-notifies longstanding IOP (IOP-) alarms caused by field transmitter problems.

Alarm re-notification judgement: AAASuite detects that IOP does not recover after a certain period of time after it occurs.

Alarm re-notification processing: AAASuite issues an alarm message to the AAASuite Message window panel.

Note: Alarm for IOP- is also re-notified in the same way.

#### Predictive Alert

#### 1. Predictive HH/LL Alert

AAASuite notifies a predictive alert prior to an HH/LL alarm

Alert judgement: AAASuite monitors the rising trend of an HI alarm tag, and issues an alert when time to reach an HH alarm that is estimated based on the first-order regression line is within a certain period of time.

Alert processing: AAASuite issues an alert message to the AAASuite Message window panel and returns to the alert judgment panel.

Note: Predictive alert for LL is also issued in the same way.

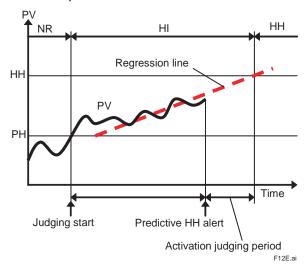


Figure Predictive HH/LL Alert

#### 2. Predictive HI/LO Alert

AAASuite always monitors PV of a specific critical tag specified by AAASuite and issues a predictive alert prior to an HL/LO alarm in the same way as the predictive alert for HH/LL alarms.

## OPHI/OPLO Alert

HI/LO alert can be added to the target value of a specific critical tag specified by AAASuite. An Operational HI/Operational LO (OPHI/OPLO) can be used for the HI/LO threshold of the target value and set to the range inside of the HI/LO alarm threshold.

#### Optional Functions

#### 1. Dynamic Alarm Threshold Setting Function

Depending on the operation state of the process, this function allows for setting all the optimum thresholds for the DCS controller at the same time.

The following modes can be used to set the operation state.

MAN mode: Allows the operator to set the operation state using his/her own judgment from the Dynamic Alarm Threshold Setting operation panel.

AUT mode: Allows for automatically setting the operation state using user-created Exapilot logics.

The following modes can be used to set alarm thresholds.

Read mode: Allows for reading the current thresholds as initial values for operation states.

Read and write mode: Allows for writing the threshold after changes made to the threshold by the operator are reflected when the operation state is changed.

Write mode: Allows for writing the threshold depending on the operation state.

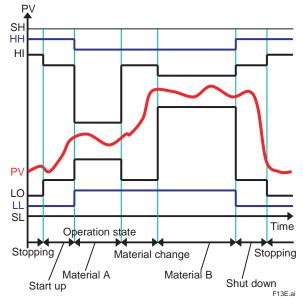


Figure Dynamic Alarm Threshold Setting Function

#### 2. Static Alarm Suppression Function

Depending on the operation state of the process, this function allows for setting all optimum alarm suppression (AON/AOF) for the DCS controller at the same time.

The following modes can be used to set the operation state.

MAN mode: Allows the operator to set the operation state using his/her own judgment from the Static Alarm Suppression operation panel.

AUT mode: Allows for automatically setting the operation state using user-created Exapilot logics.

The following modes can be used to set alarm suppression.

Read mode: Allows for reading the current alarm suppression as initial values for operation states.

Read and write mode: Allows for writing alarm suppression for the operation state after changes to the alarm suppression by the operator being reflected when the operation state is changed.

Write mode: Allows for writing alarm suppression depending on the operation state.

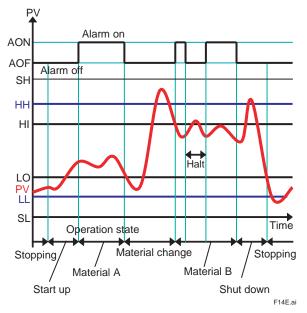


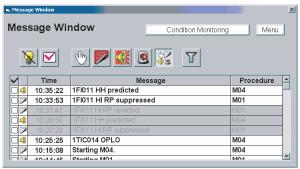
Figure Static Alarm Suppression Function

#### 3. Recovery Function

When a master PC having an AAASuite server function fails due to unexpected problems, the recovery function implemented in a recovery PC can be used to reset alarm settings changed by the automatic alarm suppression function to the original settings.

#### Message Window Panel

AAASuite provides a dedicated operation monitor screen for operators and advanced monitoring screen for engineers.



F15E.ai

Figure AAASuite Message Window Panel

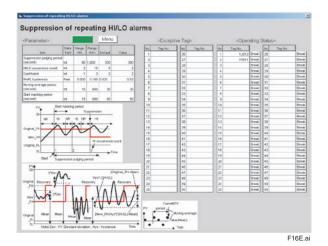


Figure AAASuite Detail Setting Panel

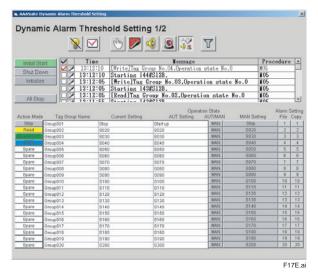


Figure Dynamic Alarm Threshold Setting Operation Panel

## ■ SETTLEMENT OF INTRODUCING AAASuite

The following benefits can be expected from the introduction of AAASuite.

#### Reducing Engineering Manpower

Manpower for gathering and analyzing data, making changes to the DCS sequence, tuning DCS parameters in order to increase alarm efficiency will be substantially reduced.

#### Reducing the Number of Operator Tasks

Number of unnecessary operator tasks will be substantially reduced.

## Increasing Safety

Decreased number of operator tasks will reduce the risk that operators overlook important alarms.

#### Increasing Process Stability

Decreased number of operator tasks will enable operators to make timely interventions, and process stability will thereby increase.

## **■ OPERATING ENVIRONMENT**

## Hardware Operating Environment

## PC for installing AAASuite Master PC (\*1), Recovery PC (\*1) and Client PC functions

Specification Item		OS (Refer to software operating environment for more details.)			
		Windows 7	Windows Server 2008 R2	Windows 10 Windows Server	
Machine		IBM PC/AT Compatible (D	OS/V)		
CPU		Intel Core 2 Duo Processor 2.66 GHz or faster			
Main memory	Required	2 GB or more	1 GB or more	3 GB or more	
	Recommended		2 GB or more		
Disk capacity		4 GB or more of disk space must be available			
Color		32768 colors or more			
Resolution		1024 x 768 or higher			
Sound		Recommended (For message output)			

A control bus interface card (VF702 or VI702) and Exaopc OPC interface package (NTPF100) are required when connecting to CENTUM VP/CS 3000 using V net or Vnet I/P.

## Software Operating Environment

## **AAASuite Master PC / Recovery PC**

Windows OS	Service Pack	
Windows 7 Professional 64-bit	1	
Windows Server 2008 R2 Standard 64-bit	1	
Windows 10 Enterprise 2016 LTSB 64-bit	_	
Windows 10 IoT Enterprise 2016 LTSB 64-bit —		
Windows Server 2016 Standard 64-bit (*1)	_	

LTSB: Long-Term Servicing Branch

Note: Operating conditions of AAASuite are the same as those of Exapilot. For more information about the OS, see Exapilot GS (GS 36J06B10-01E).
Server with Desktop Experience is required.

## **AAASuite Client PC**

Windows OS	Service Pack
Windows 7 Professional 32-bit	1
Windows 7 Professional 64-bit	1
Windows Server 2008 R2 Standard 64-bit	1
Windows 10 Enterprise 2016 LTSB 64-bit	_
Windows 10 IoT Enterprise 2016 LTSB 64-bit	_
Windows Server 2016 Standard 64-bit (*1)	_

LTSB: Long-Term Servicing Branch

Note: Operating conditions of AAASuite are the same as those of Exapilot. For more information about the OS, see Exapilot GS (GS 36J06B10-01E).

Server with Desktop Experience is required.

## **Software Specification**

Software	Functional Specifications	
Standard commercial software	Microsoft Office 2010 (SP2) 32-bit Microsoft Office 2013 (SP1) (Volume License Editions) 32-bit Microsoft Office 2016 (Volume License Editions) 32-bit Adobe Acrobat Reader DC 2015 or later	
Yokogawa basic software	Exapilot R3.98 (*1) Exaopc R3.10 or later (*2)	
Yokogawa optional software	AAASuite Dynamic alarm threshold setting function AAASuite Static alarm suppression function AAASuite Recovery function	

<sup>\*1:</sup> Exapilot is bundled with AAASuite as only for AAASuite. Exapilot's IT Security works either on the "Legacy model" or "Standard model."

#### Virtualization platform (R1.21 or later)

AAASuite can run on virtualization platform.

Please refer to the GS "IA System Products Virtualization Platform" (GS 30A05B10-01EN) about details.

## **■ CONNECTED SYSTEM**

- CENTUM CS (R2.10 or later) + Exaopc (NTPF100-S3x/Y-PLT)
- CENTUM CS 3000 (R3.10 or later) + Exaopc (NTPF100-S1x/Y-PLT)
- CENTUM VP (R4.02 or later) + Exaopc (NTPF100-S1x/Y-PLT)
- CENTUM VP (R5.03.20 or later) + Exaopc (NTPF100-S6x/Y-PLT supporting CAMS for HIS)

## **■ SOFTWARE STRUCTURE**

## AAASuite master PC

- Solution package for AAASuite master PC
- Screen for AAASuite master PC
- Exaopc
- Microsoft Excel

## AAASuite client PC

• Screens (up to 7) for AAASuite client PC

#### AAASuite recovery PC

- Solution package for AAASuite recovery PC
- Screen for AAASuite recovery PC
- Exaopc
- Microsoft Excel

<sup>\*2:</sup> Exaopc is dedicated with AAASuite.

Table: List of AAASuite Function Categories, Capacity, and Constraints

		Functional Constraints		
	Number of	CS System	XL System	V System
Functions	Functions	FCS	EFCx EFMS EFGW	CFCx CFSx
Basic functions				
Suppressing Repeating HI/LO alarms	50 (*1)	Supported	Supported	Supported
Suppressing Longstanding false HI/LO alarms	10 (*1)	Supported	Supported	Supported
Suppressing IOP (IOP-) alarms (Overrange)	50 (*1)	Supported	-	-
Suppressing Oscillating HI-LO alarms	10 (*1)	Supported	-	-
Suppressing IOP (IOP-) alarms (Minor transmitter problem)	50 (*1)	Supported	-	-
Suppressing Repeating annunciator messages	10 (*1)	Supported	-	-
Re-notifying of longstanding true HI/LO alarms	10 (*1)	Supported	Supported	Supported
Re-notifying of IOP (IOP-) alarms (Broken wire)	20 (*1)	Supported	-	-
Predictive HH/LL alert	50 (*1)	Supported	Supported	-
Predictive HI/LO alert OPHI/OPLO alert	20 (*2)	Supported	Supported	-
Optional functions				
Dynamic alarm threshold setting (M05-S12)	40 (*3)	Supported	Supported	Supported
Static alarm suppression (M06-S13)	40 (*4)	Supported	Supported	Supported
Recovery	1	Supported	Supported	-

- \*1: Monitoring tags do not need to be specified because they are identified based on an event that fits conditions. The number of functions means that of tags that can be monitored simultaneously. Up to 50 monitoring tags can be specified (wild cards can be also used when specifying).
- \*2: \*3:
- This function allows for specifying monitoring tags.

  Up to 40 tag groups can be set. Up to 500 thresholds can be set to a single tag group. Up to 10 operational states can be set for a single tag group. (Total number of data pieces = 40\*500\*10 = 200,000)
- \*4: Up to 40 tag groups can be set. Up to 500 alarm suppressions can be set to a single tag group. Up to 10 operational states can be set for a single tag group. (Total number of data pieces = 40\*500\*10 = 200,000)

## ■ MODELS AND SUFFIX CODES

## **AAASuite**

		Description
Model	NTPV100	AAASuite Advanced Alarm Administrator
	-S	Basic Software License (with Media)
Suffix Codes	1	For AAASuite
	1	English version

#### **AAASuite with Optional Functions**

		Description	
Model	NTPV101	AAASuite Advanced Alarm Administrator with Option Function	
	-S	Basic Software License (with Media)	
Suffix Codes	1	For AAASuite with Option Function	
	1	English version	
Option Codes	/A10	Dynamic alarm threshold setting function	
Option Codes	/A20	Static alarm suppression function	

## **AAASuite with Advanced Optional Functions**

		Description	
Model NTPV101 AAASuite Advanced Alarm Administrator with Option Function		AAASuite Advanced Alarm Administrator with Option Function	
	-S	Basic Software License (with Media)	
Suffix Codes	А	After upgrading from the model "NTPV100" to "NTPV101" add optional functions	
Sullix Codes	В	Add optional functions to the model "NTPV101"	
	1	English version	
Option Codes	/A10	Dynamic alarm threshold setting function	
	/A20	Static alarm suppression function	

## **AAASuite Recovery Functions**

		Description
Model	NTPV102	AAASuite Advanced Alarm Administrator Recovery Function
	-S	Basic Software License (with Media)
Suffix Codes	1	For AAASuite Recovery Function
	1	English version

## **Maintenance Service for AAASuite**

		Description
Model	SV3NTMV100	Maintenance Service for AAASuite
	-S	Annual Contract
	1	For AAASuite
Suffix Codes	1	English version
	-N	New
	-R	Renewal

## Maintenance Service for AAASuite with Optional Functions

		Description
Model	SV3NTMV101	Maintenance Service for AAASuite with Option function
	-S	Annual Contract
	1	For AAASuite
Suffix Codes	1	English version
	-N	New
	-R	Renewal

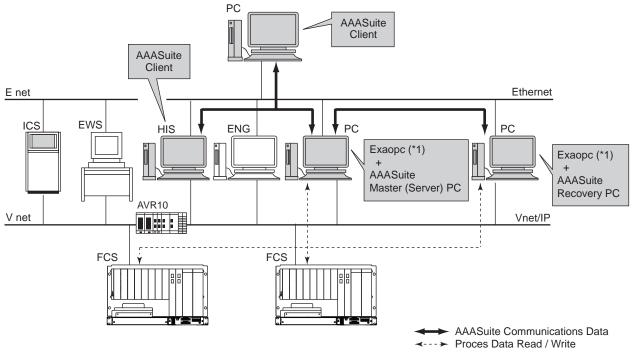
## Maintenance Service for AAASuite Recovery Functions

		Description
Model	SV3NTMV102	Maintenance Service for AAASuite Recovery function
	-S	Annual Contract
	1	For AAASuite
Suffix Codes	1	English version
	-N	New
	-R	Renewal

<<Contents>> <<Index>>

#### SYSTEM CONFIGURATION

The system configuration which AAASuite is connected to CENTUM Integrated System is as below.



F18E.ai

\*1: Refer to Exaopc OPC interface package general specifications (GS 36J02A10-01E) during the system configuration (engineering).

Figure Introduction Example of AAASuite to CENTUM Integrated System

## ■ ANNUAL MAINTENANCE CONTRACT

The product is supplied without the manufacturer's warranty costs. Users are required to enter into an annual maintenance contract to receive maintenance service from the first year of the purchase onward. For more details of the maintenance service, please refer to the GS "Maintenance Services for Solution-based Software Package" (GS 36J20A10-01E).

#### **■ TRADEMARKS**

- AAASuite, Exaopc, Exapilot and CENTUM are are either registered trademarks or trademarks of Yokogawa Electric Corporation.
- All other company or product names appearing in this document are trademarks or registered trademarks of their respective holders.